



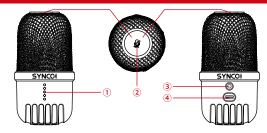
Microphone CMic-V1M >>> User Manual

Thank you for choosing **SYNCO product.**Please read this manual carefully before use and follow all instructions mentioned herein.

Caring For Your SYNCO Product

- Please keep the product in a dry, clean, dust-free environment.
- Keep corrosive chemicals, liquids and heat source away from the product to prevent mechanics damage.
- Use only a soft and dry cloth for cleaning the product.
- Malfunction may be caused by dropping, impact of external force.
- Do not attempt to disassemble the product. Doing so voids warranty.
- Please have the product checked or repaired by authorized technicians if any malfunctions happened.
- Failure to follow all the instructions may result in mechanics damage.
- Warranty does not apply to human errors.

Product Introduction



1. Working Indicator

• • • • •

Green Light flicker: Normal Recording

(The green lights will flicker according to input level signal.)

••••

Red Light: Mute Mode On

2. Mute Mode

Press once to initiate mute mode, and the working indicator turns red.

3. 3.5mm Monitoring Jack

For plug-in earphones to monitor the recording in real time. Please mind the loudness.

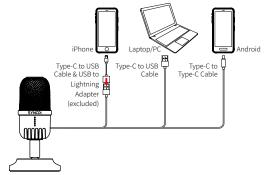
4. Type-C Output

Operations

1. The Use of Desktop Microphone Stand

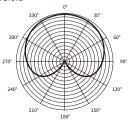


$2.\, The\, Use\, of\, Microphone$



Specifications

1. Polar Pattern: Cardioid



2. Performance Parameter

Diaphragm Size	Ø14mm	
Transducer	Electret Condenser	
Frequency Response	20Hz-20KHz	
Impedance	≤2.2KΩ	
Sensitivity	-45dB+3dB re 1 Volt/Pascal	
Sampling Rate	48KHz/24bit	
Power Supply	5V/1A	
S/N Ratio	72 dB	
Maximum SPL	135dB (1KHz THD > 1%)	
Dimensions (L x Diam)	47mm x 47mm x 156mm	
Output	Type-C	
Net Weight	295g	

Warranty

Warranty Period

Thank you for purchasing SYNCO products.

- 1. Customers are entitled to free replacement or repair service in case of quality defect(s) found in the product under normal use within 30 days upon receipt of the product.
- Original SYNCO products are entitled to 12-month limited warranty service.
 The warranty period begins on the date of purchase of brand new, unused products by the first end-user.

Within the warranty period, if product defect or failure is attributable to material defection or technological problem, the defective product or defective part will be repaired or replaced without charge (service and materials fee).

Warranty Exclusions and Limitations

- Faults resulted from inappropriate use of a product without following its operation specification
- Artificial damage, e.g. crash, squeeze, scratch, or soaking
- Modifications to a product by its user or a third party without prior written consent of SYNCO, e.g. replacement of element or circuit, label alteration
- The code on product is inconsistent with that of warranty certificate, or the code on the product or warranty certificate is altered or torn off
- All consumable accessory attached to a product, like cable, wind muff, battery
- $\bullet\,$ Faults as a result of force majeure, such as fire, flood, lightning, etc.

Warranty Claim Procedure

- If failure or any problem occurs to your product after purchase, please contact a local agent for assistance, or you can always contact SYNCO's customer service through email at support@syncoaudio.com.
- Please retain your sales receipt and warranty certificate as proof of purchase.
 If any of these documents is missing, only sales return or chargeable service will be provided.
- If the SYNCO product is out of the warranty coverage, the service and the parts cost will be charged.

Guangzhou Zhiying Technology Co., Ltd

- 🙎 Block 15th, No.200 Fangcun Avenue East, Liwan District, Guangzhou, China, 510000
- support@syncoaudio.com
- https://www.facebook.com/syncomicrophones

WARRANTY CERTIFICATE

Please register your warranty. Meanwhile, you are welcomed to contact us via Email: support@syncoaudio.com

USER INFORMATION	Customer Na	me:	
	Phone Numb	er:	
	Email:		
	Address:		
SALES INFORMATION	Sales Date:		
	Model:		
	Product Code	e:	
	Dealer:		
REPAIR RECORD	Service Date:		
	Technician:		
	Issue:		
RESULT	Solved	□ Unsolved	Returned(Replaced)